



### City of Atlanta 2023 Q1 Update

March 1, 2023

Collie Greenwood General Manager/CEO



# Financials & More MARTA Resequencing

### **Project Updates**

### **Additional Good News**

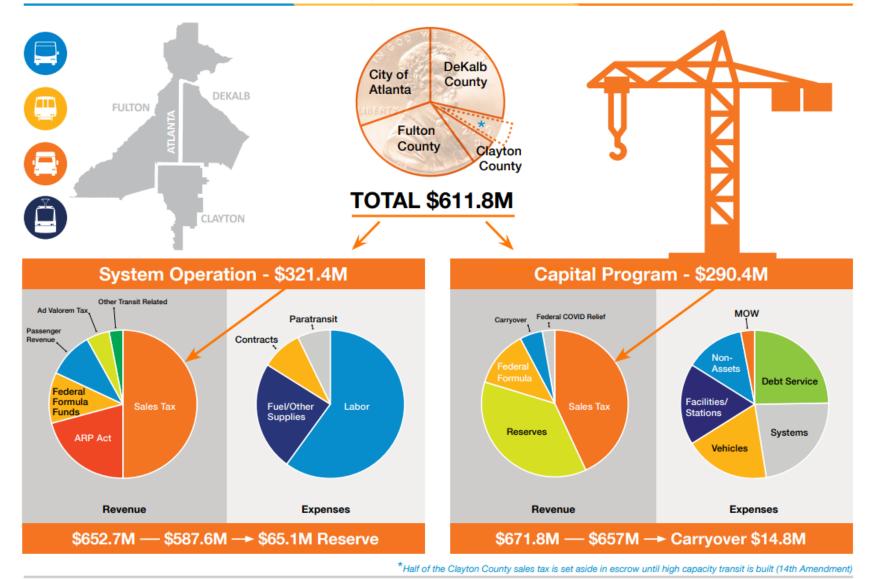
# Agenda



# Financials & More MARTA Resequencing



#### CORE PENNY SALES TAX | City of Atlanta, DeKalb, Fulton, Clayton



FY23 Budget On the Web: itsmarta.com





### **ENHANCED BUS SERVICE**





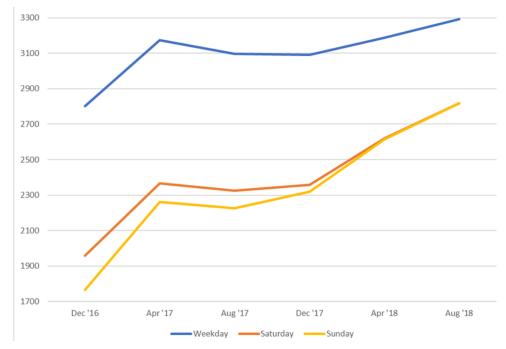
#### Will More MARTA Atlanta get me to destinations, such as work or school, any faster?

Yes. More MARTA Atlanta will expand access to 350,000 jobs, 115 schools, 77 medical facilities and numerous activity centers. The program will improve local bus service by increasing bus frequency and expanding hours of service (including nights and weekends), serving more areas throughout the city. Many of these improvements have already been made! The following More MARTA Atlanta service has implemented:

- 3 new local bus routes
- 1 new express bus route
- 10 new community circulators
- 3 routes timed to align with rail service
- 32 routes with increased service frequencies
- 32 routes with increased spans of service

#### MORE MARTA ATLANTA FAQ







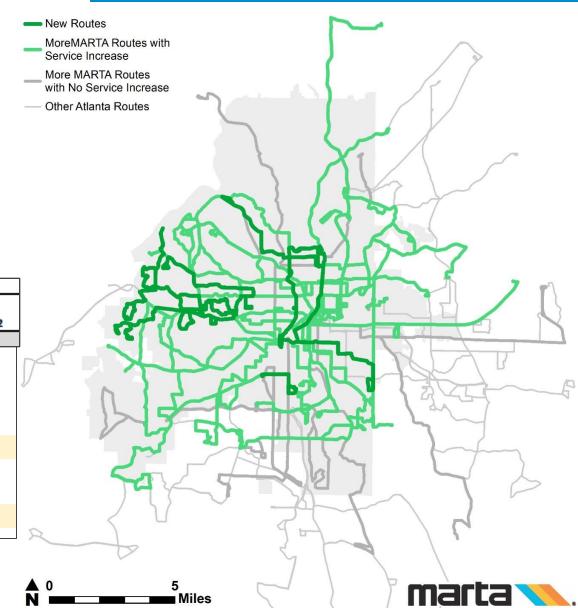


### **ENHANCED BUS SERVICE**

#### As of FY22:

- ✓ Total Enhanced Bus spend \$180.7M
- ✓ Total More MARTA revenue \$394.8M
- ✓ Enhanced Bus 46%

		\$ Millions							
		April-June FY2017	FY2018	FY2019	FY2020	FY2021	FY2022	Total FY17-FY22	
Actual Spent on Bus Service Operating									
	Bus Operating	12.5	29.0	25.0	26.7	5.6	10.1*	108.9*	
	Mobility Operating	2.0	4.1	4.0	4.4	0.8	1.9	17.2	
	Sustaining Capital	2.9	12.5	13.2	12.9	13.7	16.3	71.4	
Total Bus Service Actuals		17.4	45.6	42.2	44.0	20.1	28.3	197.5	
Sources to Offset Bus Service	*Bus service								
	Federal CMAQ Grant	0.0	0.0	8.4	8.4	0.0	0.0	16.8	
Total of Offset Sources		0.0	0.0	8.4	8.4	0.0	0.0	16.8	





### MORE MARTA ATLANTA PROGRAM DEVELOPMENT

### MARTA Jurisdictional Briefing City of Atlanta

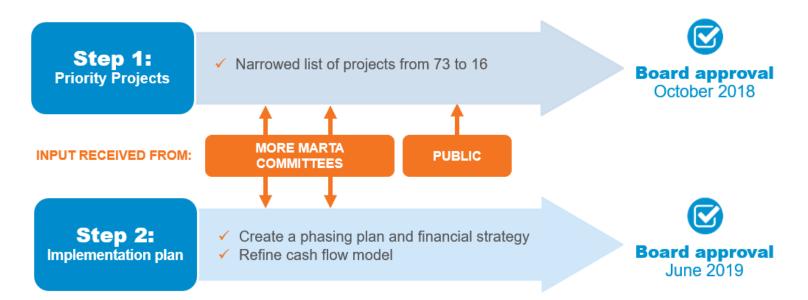
Jeffrey A. Parker | General Manager/CEO

March 27, 2019

marta 🔨

marta 🔨

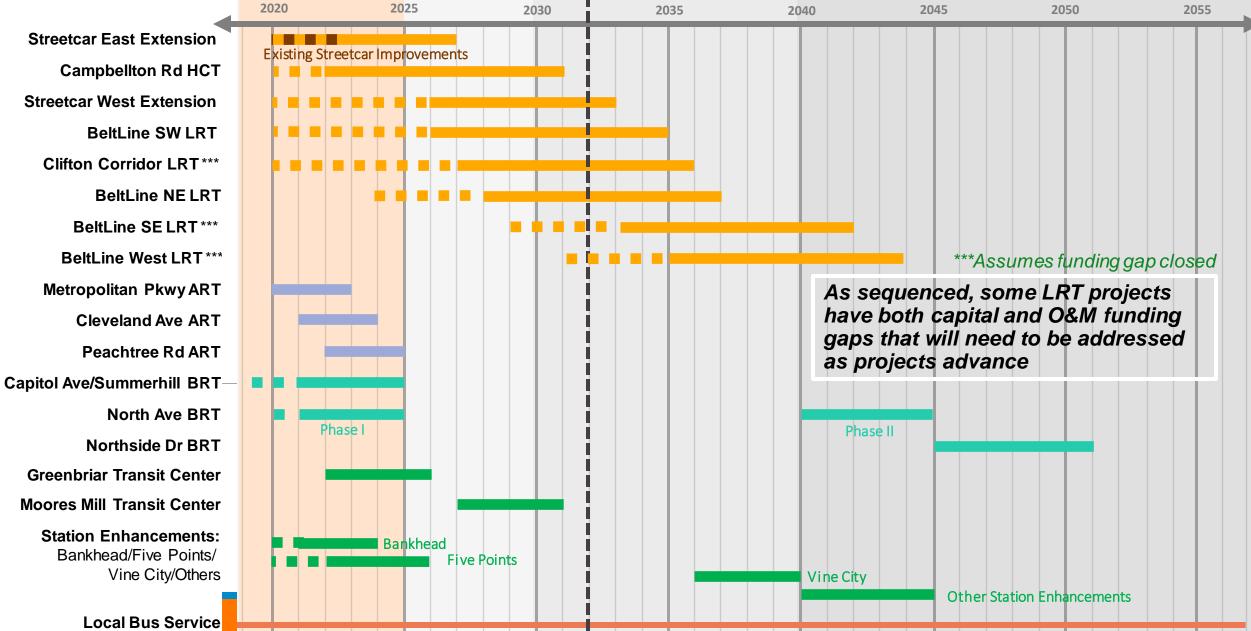
### DEFINING THE MORE MARTA ATLANTA PROGRAM 2-STEP PROCESS



### MORE MARTA ATLANTA – 2019 SEQUENCING

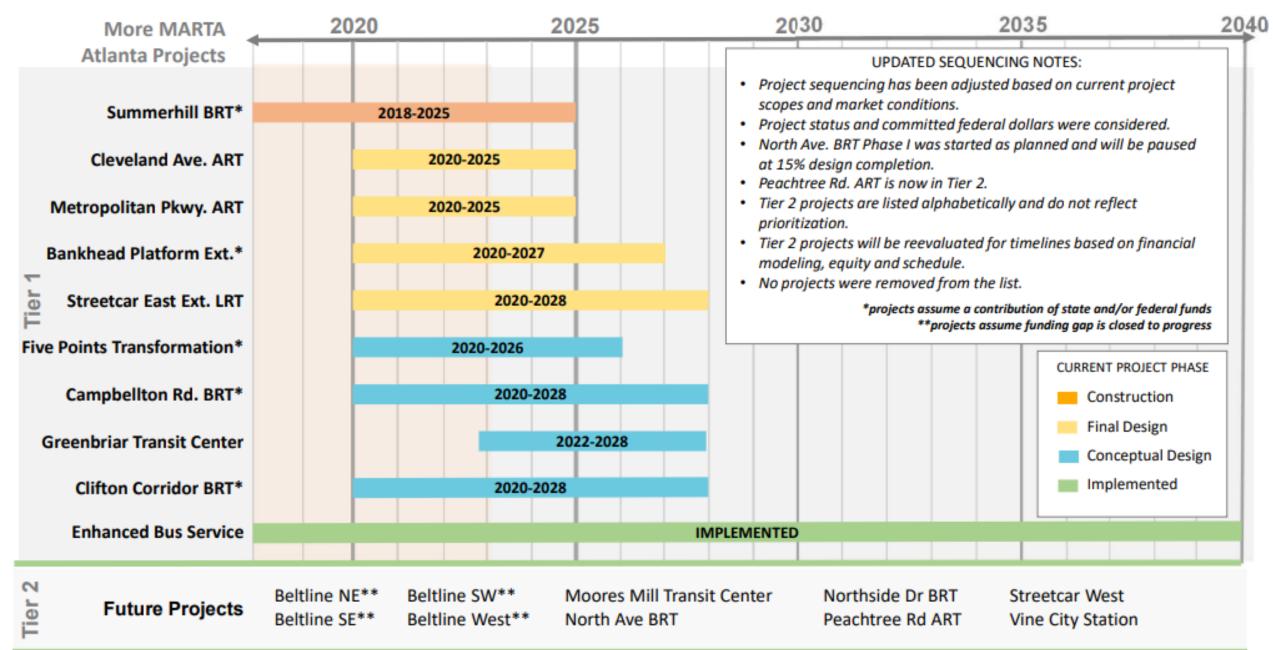
ART BRT LRT Stations/Transit Centers

marta 🔨



### PROPOSED SEQUENCING PLAN REVISION – Version 5 (2/22/23)







### FINANCIAL MODEL

FY23-FY32 Proposed Sources and Uses of Funds (Yea	ar-of-Expenditure Do'	(lars)			J	()	(		ļ ļ	′	1
More MARTA City of Atlanta			,				(	ļ	()	('	1′
2/28/2023											· · · · · · · · · · · · · · · · · · ·
	FY 23	FY 24	FY 25	FY 26	FY 27	FY 28	FY 29	FY 30	FY 31	FY 32	2 Totals FY23 - FY32
Beginning Balance (Reserves)	137,100,000	(				1			,	í	137,100,000
			(							· · · · · · · · · · · · · · · · · · ·	/
Revenues						1			,,		· · · · · · · · · · · · · · · · · · ·
Capital Sales Tax (Expansion % Only)	54,758,856	53,733,472	55,660,561	53,248,642	54,769,086	51,677,135	42,527,341	44,621,968	46,703,501	48,967,358	506,667,920
Operating Sales Tax (Expansion % Only)	-	-	-	5,000,000	6,000,000	11,500,000	23,500,000	24,657,461	25,807,686	27,058,661	123,523,808
Awarded Federal and State Funds	2,460,397	17,905,318	21,166,682	14,600,000	-		-	_		-	56,132,397
Potential Federal and State Funds	17,500,000	37,500,000	100,000,000	95,000,000	125,000,000	75,000,000	50,000,000	_	- '	- '	500,000,000
Interest Income	5,799,330	3,758,255	522,320	792,743	686,243	542,743	307,000	155,521	252,620	404,185	13,220,959
Debt Issue (30Y P+I)	-	20,152,017	247,282,853	204,123,299	120,370,362	54,681,372	-	-	· _ ·	- '	646,609,904
Total Sources of Funds	80,518,583	133,049,062	424,632,416	372,764,684	306,825,691	193,401,250	116,334,341	69,434,950	72,763,808	76,430,204	1,846,154,989
Total Sources of Funds (Including Beginning Balanc	ce) 217,618,583	133,049,062	424,632,416	372,764,684	306,825,691	193,401,250	116,334,341	69,434,950	72,763,808	76,430,204	1,983,254,989
		(	1	1	()	1			(	(	[]
Expenditures			1			1			()	ſ	[]
More MARTA Atlanta Capital	67,288,373	261,159,874	396,371,442	343,121,442	271,371,442	153,500,000	61,500,000	3,500,000	3,500,000	3,500,000	1,564,812,573
Capitol Ave./Summer Hill (BRT)	10,000,000	26,410,000	24,000,000	19,500,000	-		-	-	- '	-	79,910,000
Campbellton (BRT)	6,356,021	15,804,931	55,000,000	55,000,000	55,000,000	55,000,000	58,000,000	-		-	300,160,952
Street Car East Ext. (LRT)	2,000,000	25,000,000	50,000,000	58,000,000	50,000,000	45,000,000	-	-	- '	-	230,000,000
Bankhead	3,917,227	10,577,690	20,000,000	13,500,000	10,000,000		-	-		-	57,994,917
Five Points Station Transformation	6,000,000	72,000,000	85,000,000	40,750,000	-		-	-	·	-	203,750,000
Greenbriar (TC)	438,264	2,000,000	2,000,000	2,000,000	2,000,000	-	-	-	- '	-	8,438,264
Clifton Corridor (BRT)***	25,000,000	75,000,000	150,000,000	150,000,000	150,000,000	50,000,000	-	-	- '	-	600,000,000
Cleveland Ave. Route 578 (ART)	4,000,000	15,000,000	2,000,000	-	-		-	-		-	21,000,000
Metropolitan Pkwy Route 595 (ART)	3,500,000	15,000,000	4,000,000	-	-	-	-	_	- '	- '	22,500,000
CPMO - Program Mgt & Communications	3,500,000	3,500,000	3,500,000	3,500,000	3,500,000	3,500,000	3,500,000	3,500,000	3,500,000	3,500,000	35,000,000
More MARTA Atlanta Contingency	2,576,861	867,253	871,442	871,442	871,442		-	-		-	6,058,440
More MARTA Atlanta Operating	-	-	-	5,000,000	6,000,000	11,500,000	23,500,000	24,657,461	25,807,686	27,058,661	123,523,808
Debt Service	-	1,326,609	17,444,048	28,903,242	35,194,249	37,830,966	37,393,515	37,393,515	37,393,515	37,393,515	270,273,173
Total Uses of Funds	67,288,373	262,486,483	413,815,490	377,024,684	312,565,691	202,830,966	122,393,515	65,550,976	66,701,201	67,952,176	1,958,609,555
i i									,)	í.	ſ



### **CREDIT RATING UPGRADE - AAA**

- Significantly growing, broad based sales tax pledge
- Substantial and growing reserve balances
- CIP projected to be fully funded while maintaining high DSCRs
- Ten consecutive years of operating surpluses
- Ridership continues to recover (+16.0% CY2022 vs. CY2021)
- Experienced transit management team with strong budgeting practices

#### MARTA earns perfect credit rating from top credit and bond rating agencies

By Rachel Kellogg @RachelNBR Feb 17, 2023 😞





### MORE MARTA ATLANTA CAPITAL EXPENDITURES

Project	Expenditure Type	Capital Expenditures through 1/31/2023							
Project		FY2019	FY2020	FY2021	FY2022	FY2023	Total		
Bankhead Platform Extension	Planning Phase		\$440,265	\$1,112,103	\$1,591,802	\$391,395	\$3,535,565		
Beltline NE	Planning Phase			\$8,512	\$206,374	\$140,765	\$355,652		
Beltline SE	Planning Phase			\$8,512	\$206,374		\$214,887		
Beltline SW	Planning Phase		\$27,106	\$11,841	\$44,183	\$52,609	\$135,740		
Campbellton CIC BRT	Planning Phase		\$1,008,548	\$1,908,602	\$1,139,495	\$570,122	\$4,626,766		
Cleveland Ave/Metropolitan Pkway ART	Planning Phase		\$184,917	\$617,206	\$794,216	\$62,983	\$1,659,322		
	Design Phase					\$211,226	\$211,226		
Clifton Corridor BRT	Planning Phase		\$362,936	\$842,950	\$602,498	\$451,667	\$2,260,051		
Five Points Transformation	Planning Phase		\$715,270	\$1,014,599	\$1,396,358	\$1,536,035	\$4,662,262		
Greenbriar Transit Center	Planning Phase				\$12,326		\$12,326		
North Avenue Phase I	Planning Phase		\$132,005	\$347,346	\$258,769	\$158,209	\$896,330		
Streetcar East	Planning Phase		\$539,804	\$1,983,311	\$3,094,728	\$1,225,236	\$6,843,079		
Streetcar West	Planning Phase		\$46,154	\$47,582	\$82,399	\$62,887	\$239,021		
Summerhill BRT	Planning Phase	\$208,320	\$632,219	\$853,708	\$155,555		\$1,849,802		
	Design Phase			\$443,477	\$4,217,700	\$1,431,608	\$6,092,785		
	Right-Of-Way				\$27,500	\$20,450	\$47,950		
More MARTA Program	Program	\$2,355,807	\$3,839,135	\$1,368,681	\$828,499	\$258,859	\$8,650,981		
CPMO - More MARTA	Program		\$1,029,417	\$2,188,772	\$3,607,708	\$1,494,356	\$8,320,252		
Communications	Program		\$305,387	\$253,569	\$543,048	\$438,279	\$1,540,282		
Grand Total		\$2,564,127	\$9,263,162	\$13,010,771	\$18,809,534	\$8,506,686	\$52,154,279		




# **Project Updates**



### SUMMERHILL BUS RAPID TRANSIT

### **PHASE: CONSTRUCTION**

- Utility construction by Atlanta Watershed ongoing
- Georgia Power light pole relocation starts in May
- Construction contract approved by MARTA Board
  Committee 2/23, full Board in March
- Construction expected in May
- ✓ 63 of 63 ROW parcels approved for offers

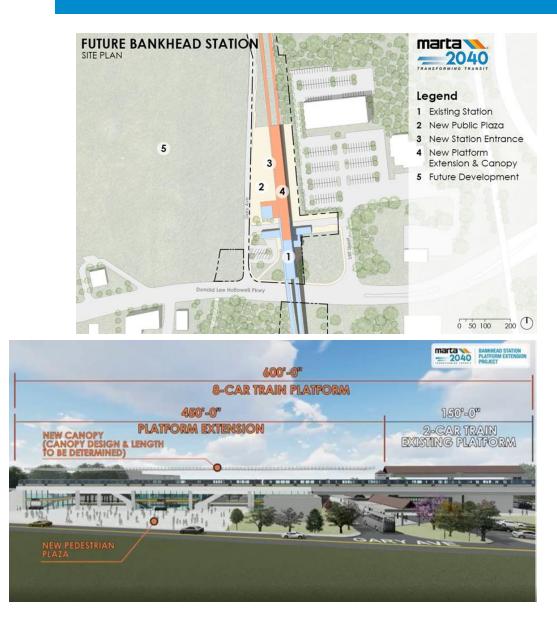




### **PROJECT PROGRESS BANKHEAD**

### **PHASE: TRANSITION TO FINAL DESIGN**

- Bankhead Platform Extension 30% design complete
- Upcoming procurement of Final Design contractor
- Coordination with transit-oriented development (TOD) master plan study





#### PROJECT PROGRESS – CLEVELAND AVE ART and METROPOLITAN PKWY ART

### **PHASE: TRANSITION TO FINAL DESIGN**

- Cleveland Ave ART and Metropolitan Pkwy ART – almost to 90% designs complete, bid as a single project
- Continued right-of-way coordination
- Ongoing coordination with City of Atlanta, City of East Point and Georgia Department of Transportation (GDOT)

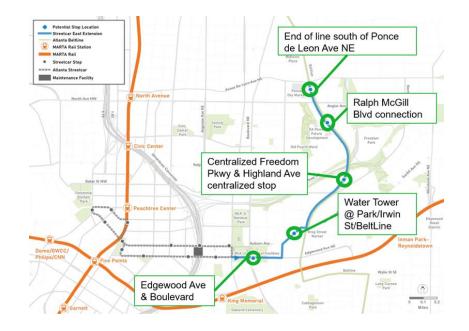




### **PROJECT PROGRESS – STREETCAR EAST**

### **PHASE: TRANSITION TO FINAL DESIGN**

- ✓ Streetcar East 30% design complete
- MARTA Board approved issuance of a "Request for Expressions of Interest" for final design 2/9



#### The Atlanta Journal-Constitution

Georgia Politics Black History Month Opinion Sports AJC Live EPaper Newsletters

### MARTA rep on Atlanta Streetcar extension: 'This project is happening'



INTOWN ATLANTA By David Wickert, The Atlanta Journal-Constitution Feb 24, 2023



### **PROJECT PROGRESS – FIVE POINTS**

### **PHASE: TRANSITION TO FINAL DESIGN**

- Five Points Transformation is narrowing in on a final design concept that can be delivered in time for 2026 World Cup
- Continued advancement of the canopy deconstruction design





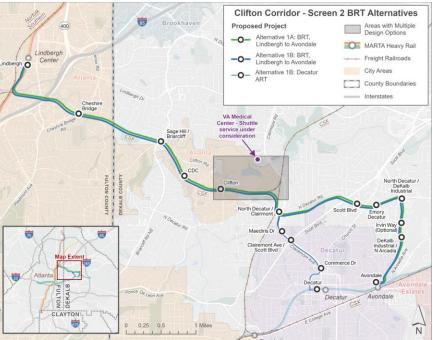
### **CORRIDOR PROJECTS**

### **PHASE: PLANNING**

 Campbellton Community Investment Corridor BRT – approved for entry into FTA's project development phase

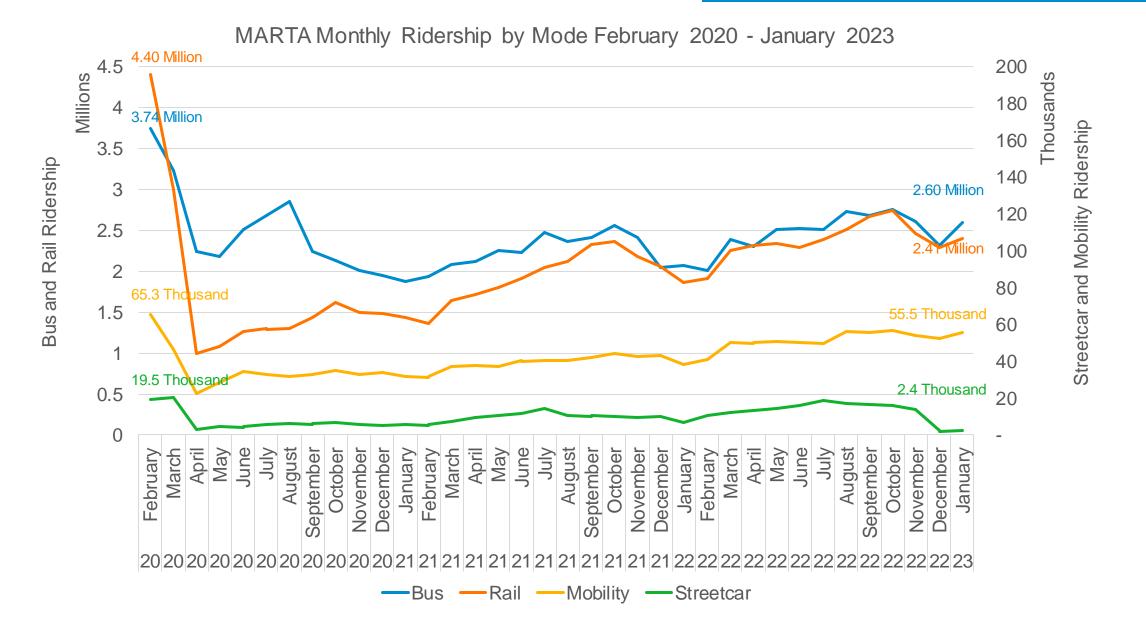
- ✓ Advancement towards 30% design
- NEPA checklist submission
- Clifton Corridor Alternatives Analysis has narrowed down to two alternatives:
  - BRT Lindbergh to Avondale
  - BRT Lindbergh to Avondale + ART Decatur spur







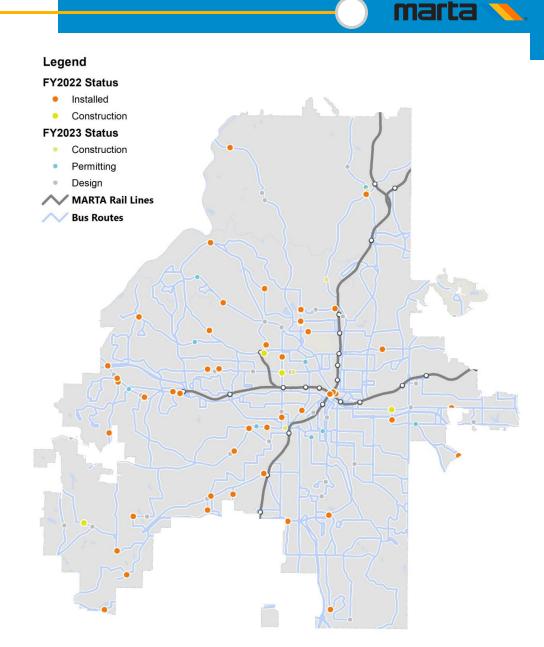
## Additional Good News



marta 🔨

### **BUS SHELTERS & AMENITIES UPDATE**

- FY22 Amenities Status
  - 46 amenities installed
  - 4 under construction
- FY23 Amenities Status
  - 4 under construction
  - 14 in permitting
  - 32 in design





### **STREETCAR RETURN TO SERVICE UPDATE**

- First set of truck wheels arrived back from Utah Transit Authority, began testing on the track February 28
- Streetcars will begin return to service on March 2, with a mix of Streetcars and shuttle vans, until mid-March







# Thank You

